

Tel: +64 9 427 6133 | Fax: +64 9 427 6134



## **REPISA SERIES**

## **Exterior LED Surface Mounted Wall Light**

Input voltage: 100-240V AC 50/60HzInbuilt Constant Current driver included

Housing & heatsink: aluminiumWhite diffuser: UV resistant PC

Back plate: aluminiumLED chips: 16pcs 2835

• Ambient temperature: -20 to 50°C

· Not suitable for dimming

· Suitable for 2 way switching

• Suitable for use with PIR sensor








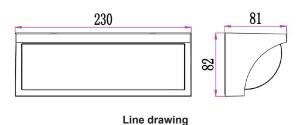


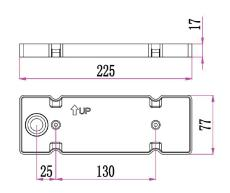
Part No.	REPISA01 & REPISA02
Description	WALL LED S/M Dark Grey / WH Curved Wedge
Material	Aluminium & PC
Kelvin	3000K
Lumens	910lm
Wattage	13W
LED chips	16PCS 2835
Power factor	>0.9
CRI	>80
Dimensions	Please see line drawings
Back plate	225x77x17mm
Weight	0.9kg
Вох	24x9x9cm
Carton QTY	1/8



REPISA01 (Dark grey)







Back plate line drawing